

FEATURES

- Miniature Design and Light Weight
- ±1% Total Error Band
- Available male threads such as : M5x0.8 10-32 UNF M8x1 5/16-24 UNF

APPLICATIONS

- Motor Sport: Oil, Coolant, Fuel, Brake Systems
- Hydraulic/Pneumatic Systems
- Automotive Test Stands
- Military/Aerospace Test Stands

EB100

High Accuracy Miniature Pressure Transducer

SPECIFICATIONS

- Ranges from 20 to 350 bar (300 to 5,000 psi)
- Unique pressure reference version Absolute
- Operating temperature up to 125 °C (257 °F)
- Combined errors of linearity, hysteresis & repeatability ±0.25%
- 0.5 to 4.5V amplified output

The **EB100** pressure transducer is the smallest design proposed by TE Connectivity from the UltraStable line. It sets a new price / performance standard for demanding commercial and heavy industrial applications where high accuracy, small size and low weight are desirable. This series is suitable for measurement of liquid or gas pressure, including difficult media such as contaminated water, steam, and mildly corrosive fluids.

The **EB100** uses TE's UltraStable technology that provides stability over a wide temperature range and performance previously available only in much higher priced sensors. The UltraStable technology employs a silicon-based strain gage, isolated from the media by an oil-filled capsule and a stainless steel diaphragm. The high stability offers excellent repeatability and minimal hysteresis.

The 100% stainless steel media isolation covers all but the most corrosive environments, offering excellent durability. Custom OEM designs are available including various ports and output options.

On request, Instruction documents can be provided to ease the selection and use of our sensors and provide helpful tips.

STANDARD RANGES

Range	es (FS)	Pressure Reference	Pressure Overload	Burst Pressure (rated pressure)		
bar	psi	abs. (type3)	(rated pressure)			
20	300	▲	2 x FS	3 x FS		
35	500		2 x FS	3 x FS		
70	1K	*	2 x FS	3 x FS		
100	1.5K		2 x FS	3 x FS		
200	ЗK	•	2 x FS	3 x FS		
350	5K		2 x FS	3 x FS		

PERFORMANCE SPECIFICATIONS (typical values at temperature 23±3°C)

PARAMETERS	VALUES	NOTES
Combined Non-Linearity, Hysteresis, and Repeatability	±0.25 %FS	1
Long Term Stability (1 year)	±0.1 %FS	
Total Error Band (TEB over CTR)	±1 %FS	2
Bandwidth (-3 dB)	120 Hz	
Isolation resistance @50VDC	50 ΜΩ	
Compensated Temperature Range (CTR)	-20 to +125 °C (-4 to+257 F)	
Operating Temperature Range (OTR)	-40 to +125 °C (-40 to +257 F)	
Storage Temperature	-40 to +125 °C (-40 to +257 F)	
Vibration (20 to 200Hz)	20 g	3
Shock (11ms)	50 g	4
Pressure Cycles (Zero to Full Scale)	1 Million	
Weight (without cable)	15 grams +21 grams per meter of cable	
Ingress Protection	IP66	
Media Compatibility	Fluids compatible with 17-4PH, 316 S.S. and FKM Fluoroelastor	ner

Notes

1. Best fit straight line for all pressure ranges except for 200 bar (3 kpsi) = +/-0.35% and 350 bar (5 kpsi) = +/-0.5%.

2. TEB includes all accuracy errors, thermal errors, span and zero tolerances.

3. Per MIL-STD-810C, Procedure 514.2, Figure 514.2-2, Curve L.

4. 1/2 sine per MIL-STD 202F Method 213B condition A.

CE compliance

IEC 55022 Emissions Class A & B

IEC 61000-4-2 Electrostatic Discharge Immunity (2kV contact/2kV air)

IEC 61000-4-3 EM Field Immunity (3V/m)

IEC 61000-4-4 Electrical Fast Transient Immunity (0.5kV)

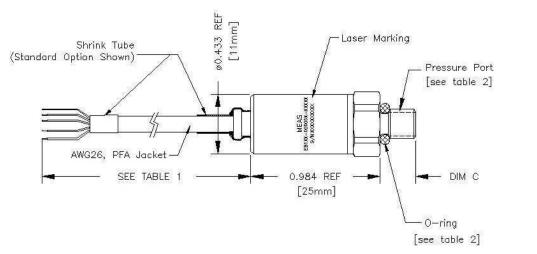
IEC 61000-4-6 Conducted Immunity (3V)

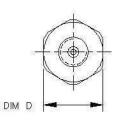
SUPPLY	VOLTAGE		ELECTRICAL CONNECTION OPTIONS (table 1)			
Code	e Supply voltage Signal		Code	Connection		
U	8 to 30 V (current < 5 mA)	0.5 – 4.5 V	М	1 metre of shielded cable (PFA)		
			Р	5 metres of shielded cable (PFA)		
			R	10 metres of shielded cable (PFA)		
			S	1 metre of shielded cable (PFA) fully covered by shrink tube model Raychem DR25 or equivalent		

DIMENSIONS

广州工控传感科技有限公司

www.gkmems.com





PHYSICAL (table 2)

Model	Pressure port	Length "C"	Hex."D"	O-ring supplied	Installation torque max
Ν	M5x0.8	6.6 (.26")	11 (.433")	Ø3.5x1.5 FKM Fluoroelastomer	1 Nm (9 In-Pounds)
V	10-32 UNF-2A	6.6 (.26")	11 (.433")	Ø3.5x1.5 FKM Fluoroelastomer	1 Nm (9 In-Pounds)
S	M8X1	7.6 (.30")	11 (.433")	Ø6.07x1.63 FKM Fluoroelastomer	3 Nm (27 In-Pounds)
Q	5/16-24 UNF-2A	7.6 (.30")	11 (.433")	Ø6.07x1.63 FKM Fluoroelastomer	3 Nm (27 In-Pounds)
Р	M10x1	8.2 (.32")	13 (.512")	Ø7.65x1.63 FKM Fluoroelastomer	5 Nm (27 In-Pounds)
Х	3/8-24 UNF-2A	8.2 (.32")	13 (.512")	Ø7.65x1.63 FKM Fluoroelastomer	5 Nm (27 In-Pounds)

INSTALLATION & CONNECTION

RECOMMENDED PRESSURE FITTING DESIGN (1)

INSTALLATION &	& CONNECTIC	NN	或科尔
RECOMMENDED PRES	SSURE FITTING DESI	GN ⁽¹⁾	mem
Thread "A"	Dim. "B"	Dim. "C"	Dim. "D"
M5x0.8 ⁽²⁾	6.35 mm	1.5 mm	0.2 mm
10-32 UNF ⁽²⁾	0.25"	0.059"	0.008"
M8x1	9.1 mm	1.9 mm	0.3 mm
5/16-24 UNF-2A	0.358"	0.074"	0.012"
M10x1	10.7 mm	1.9 mm	0.3 mm
3/8-24 UNF-2A	0.421"	0.074"	0.012"

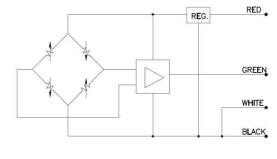
1. Tolerances on dimensions = ± 0.05 mm (0.002")

This pressure fitting design is only a recommendation but it stays under customer's responsibility.

2. For model M5x0.8 or 10-32 UNF used with pressure higher than 200 bar (3k psi) it is recommended to replace O-ring by bonded ring (ref: MSE05417) and to design the pressure fitting without O-ring chamber.

WIRING: SHIELDED CABLE 4 LEADS AWG26						
RED	+SUPPLY					
GREEN	+OUTPUT					
WHITE	-OUTPUT					
BLACK	-SUPPLY					

The shield is not connected to sensor's body.



CABLE SHIELD

0	RDEF	RIN	G INFORM	MATION								
						EB1 <u>U</u>	<u>M</u> – 0000	<u>1 P – 30</u>	<u>0P</u> A			
									_			
	Output									Pressure	Range	
	Code		pply Voltage	Output						psi	Bar	
	U	8 –	- 30V	0.5 – 4.5V						std	std	
1	-									300P	020B	
										500P	035B	
	Conne						_			01KP	070B	
	Code	е	Connection							1K5P	100B	
	М		1 meter Cable	9						03KP	200B	
	Р		5 meter cable							05KP	350B	
	R		10 meter cabl	е						USKF	000D	l
	S ¹		1 meter Cable)								
	¹ Eully	COVE	red by Shrink tub									
			R25 or equivalen							Press	ure Port	
		-								Code	Port	
										S	M8x1	
			on Certification					_		0		(1.63 Viton O-ring
	0		Calibration Cer							Q	5/16-24	
	1	VVIL	h Calibration C	ertificate								(1.63 Viton O-ring
										N	M5x0.8	
	Thome: -		madala ara a	ماير من مماز مط		orial these	ad decign					.5 Viton O-ring
	rne psi r	ange	e models are or	my supplied	with imp	eriai thre	ad design.		111	v	10-321	UNF Male

The **psi** range models are only supplied with imperial thread design. The **bar** range models are only supplied with metric thread design

广州工控传感科技有限公司

Ρ

Х

- 电话: 400-822-6658
- 邮箱: gzgk@foxmail.com
- 网址: www.gkmems.com
- 地址:广州市天河区珠江西路15号16层

Ø7065x1.63 Viton O-ring

Ø7.65x1.63 Viton O-ring 3/8-24UNF Male

Ø7.65x1.63 Viton O-ring

M10x1 Male